

The Compact Muon Solenoid Experiment

Conference Report

Mailing address: CMS CERN, CH-1211 GENEVA 23, Switzerland



18 January 2022 (v4, 24 January 2022)

YSF Measurement of the shape of the b quark fragmentation function using charmed mesons produced inside b jets from $t\bar{t}$ decays

Brent Yates for the CMS Collaboration

Abstract

A first measurement of the b quark fragmentation function at the LHC is presented. Charmed meson candidates produced via semi-leptonic $t\bar{t}$ decays ($t \to bW \to b$ -jet $\ell\nu$) are used as a proxy for the parent B meson. Templates are generated at various values of the fragmentation shape parameter $r_{\rm b}$, and are fit to the data to measure the value of $r_{\rm b}$. The final fit result is $r_{\rm b}=0.855\pm0.037~{\rm (stat)}\pm0.031~{\rm (syst)}$. This is the first measurement of the b quark fragmentation function within a color rich environment, and is consistent with previous results from e^+e^- colliders.

Presented at TOP2021 14th International Workshop on Top Quark Physics (TOP2021)

YSF Measurement of the shape of the b quark fragmentation function using charmed mesons produced inside b jets from $t\bar{t}$ decays

Brent R. Yates

Department of Physics The Ohio State University

A first measurement of the b quark fragmentation function at the LHC is presented. Charmed meson candidates produced via semi-leptonic $t\bar{t}$ decays ($t \to bW \to b$ -jet $\ell\nu$) are used as a proxy for the parent B meson. Templates are generated at various values of the fragmentation shape parameter $r_{\rm b}$, and are fit to the data to measure the value of $r_{\rm b}$. The final fit result is $r_{\rm b} = 0.855 \pm 0.037 \, ({\rm stat}) \pm 0.031 \, ({\rm syst})$. This is the first measurement of the b quark fragmentation function within a color rich environment, and is consistent with previous results from e^+e^- colliders.

PRESENTED AT

 $14^{\rm th}$ International Workshop on Top Quark Physics (videoconference), 13–17 September, 2021

1 Introduction

The shape of the fragmentation for b quark decays is a fundamental piece of modeling many physics processes at the Large Hadron Collider (LHC) [1, 2]. This means the shape must be measured as precisely as possible. Because the hadronization of quarks is very complicated, no exact functional form exists. Instead, we must rely on empirical models to approximate the behavior. The simulation software PYTHIA [3] provides a few different models. The default used on the Compact Muon Solenoid (CMS) Experiment [4] is the Lund-Bowler model. This model is an extension to the Lund symmetric model, which accounts for the finite mass of the bottom (b) and and charm mesons (c) to account for the slightly softer distributions observed in experimental data. To date, the best measurement of the b quark fragmentation function [5] comes from a combination of e^+e^- colliders, including the Large Electron-Positron Collider (LEP) [6, 7, 8] formerly at CERN, and the SLAC Linear Collider (SLC) [9] former at SLAC. The LHC, being a proton-proton collider, produces a colorright environment, differing from the e^+e^- colliders. Therefore, the natural question is, do we expect the fragmentation function to be fundamentally different in this type of environment? This proceeding will summarize the latest result form the CMS Collaboration, providing the first direct measurement of the b quark fragmentation function within $t\bar{t}$ events.

2 The analysis

The main focus of this analysis is to measure the b quark fragmentation function using charm mesons as a proxy for the parent B hadrons. This proxy is defined as

$$\frac{\text{charm meson } p_{\text{T}}}{\sum p_{\text{T}}^{ch}},\tag{1}$$

where $p_{\rm T}$ is the transverse momentum of the charm meson, and $\sum p_{\rm T}^{ch}$ is the scalar sum of the transverse momentum of all the charged particles within the b jet containing the charm meson. This analysis is restricted to charged particles in order to bypass many of the experimental uncertainties associated with measuring neutral particles in the CMS detector. A Kalman Vertex Fit (KVF) [10] is used to reliably identify b jets produced in $t\bar{t}$ decays. This is because the top quark will decay almost 100% of the time to a b quark via the weak nuclear force, resulting in a W boson decaying into either two quarks—which are resolved in the CMS detector as jets—or into a charged lepton (ℓ) and its associated anti-neutrino ($\bar{\nu}_{\ell}$), as shown in Fig. 1. This analysis focuses on the semi-leptonic and di-leptonic decay channels, using e and μ as the leptons. The specific charm mesons considered are the J/ψ and D⁰. The D⁰ channel is sub-divided into events with an additional soft μ , labeled D⁰ $_{\mu}$, and events without

the additional soft μ . The full 2016 dataset is used, with an integrated luminosity of $36 \, \text{fb}^{-1}$.

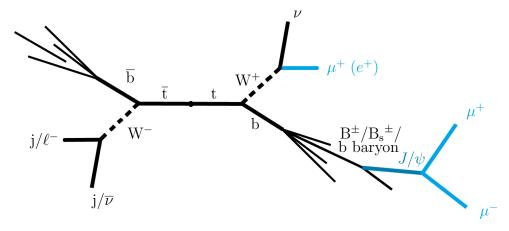


Figure 1: Pictorial view of an exclusive J/ψ production in a $t\bar{t}$ system.

3 Signal extraction

A maximum likelihood fit is performed on the invariant mass of the three charm mesons as shown in Fig. 2. The fit for the J/ψ consists of a Crystal Ball function for the signal region, and an exponential function for the small combinatorial background. The D⁰ and D⁰_{μ} masses are fit using a Gaussian for each signal, and an exponential function for the background. The two D⁰ mesons also contain an additional background Gaussian function to capture the Cabibbo suppressed D⁰ \rightarrow K⁺K⁻ in which one K is misreconstucted as a π . These three invariant mass fits are then passed to $_s\mathcal{P}lot$ [11] in order to extract a probability for each event to be signal or background. Finally, additional background subtractions are performed directly on the charm meson proxy distributions to remove any contamination from c jet, Drell-Yan, and single t quark production.

4 Fitting procedure

Templates are generated for each proxy by varying the value of r_b in the Monte Carlo simulations. A ratio of each of these modified distributions as taken with respect to the nominal value ($r_b = 0.855$), and these ratios are used as event weights to morph the simulations at the detector level. Each morphed template corresponding to an r_b value is fit to the data using a χ^2 goodness-of-fit. The goodness-of-fit values are plotted, and then fit with a third order polynomial, to produce

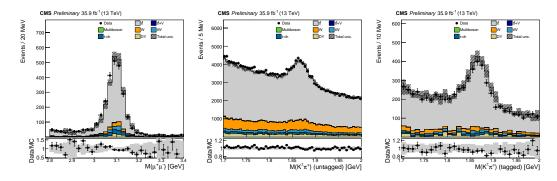


Figure 2: Invariant mass plots for the J/ψ , D^0 , and D^0_μ mesons.

a continuous function of $r_{\rm b}$. Finally, the minimum value of the $r_{\rm b}$ curve is extracted as the best-fit value, and the difference in $r_{\rm b}$ at $\Delta\chi^2\pm1$ is taken as the statistical uncertainty. Each charm meson distribution is fit independently, as well as in a simultaneous fit. The simultaneous fit is cross-checked using the BLUE method [12]. All relevant systematic uncertainties are taken into account. This is accomplished by shifting any experimental or theoretical inputs by their one standard deviation uncertainty, and evaluating the resulting shift in $r_{\rm b}$. The final fit values are $r_{\rm b}=0.864\pm0.053$ (stat) ±0.040 (syst), $r_{\rm b}=0.836\pm0.070$ (stat) ±0.056 (syst), and $r_{\rm b}=0.858\pm0.072$ (stat) ±0.081 (syst) for the J/ψ , D^0 , and D^0_μ mesons respectively. The simultaneous fit value is

 $r_{\rm b}=0.855\pm0.037\,({\rm stat})\pm0.031\,({\rm syst})$. This is roughly a factor of four better precision than the previous e^+e^- collider fit of $rb=0.894^{+0.184}_{-0.197}$. Figure 3 shows a comparison between the nominal PYTHIA value, the e^+e^- fit value, and the fit value of this analysis.

References

- [1] Oliver S. Bruning et al. "LHC Design Report Vol.1: The LHC Main Ring". In: (June 2004). DOI: 10.5170/CERN-2004-003-V-1.
- [2] Lyndon Evans and Philip Bryant. "LHC Machine". In: JINST 3 (2008), S08001.DOI: 10.1088/1748-0221/3/08/S08001.
- [3] Torbjorn Sjostrand, Stephen Mrenna, and Peter Z. Skands. "A Brief Introduction to PYTHIA 8.1". In: *Comput. Phys. Commun.* 178 (2008), pp. 852–867. DOI: 10.1016/j.cpc.2008.01.036. arXiv: 0710.3820 [hep-ph].
- [4] The CMS Collaboration. "The CMS Experiment at the CERN LHC". In: *JINST* 3 (2008), S08004. DOI: 10.1088/1748-0221/3/08/S08004.

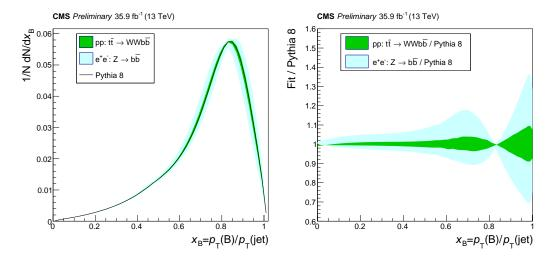


Figure 3: A comparison of the fragmentation functions (left) and the ratio of each to the nominal PYTHIA value (right).

- [5] Peter Skands, Stefano Carrazza, and Juan Rojo. "Tuning PYTHIA 8.1: the Monash 2013 Tune". In: Eur. Phys. J. C 74.8 (2014), p. 3024. DOI: 10.1140/ epjc/s10052-014-3024-y. arXiv: 1404.5630 [hep-ph].
- [6] The DELPHI Collaboration. "A study of the b-quark fragmentation function with the DELPHI detector at LEP I and an averaged distribution obtained at the Z Pole". In: *Eur. Phys. J.* C71 (2011), p. 1557. DOI: 10.1140/epjc/s10052-011-1557-x. arXiv: 1102.4748 [hep-ex].
- [7] The ALEPH Collaboration. "Study of the fragmentation of b quarks into B mesons at the Z peak". In: *Phys. Lett.* B512 (2001), pp. 30–48. DOI: 10.1016/S0370-2693(01)00690-6. arXiv: hep-ex/0106051 [hep-ex].
- [8] The OPAL Collaborations. "Inclusive analysis of the b quark fragmentation function in Z decays at LEP". In: *Eur. Phys. J.* C29 (2003), pp. 463–478. DOI: 10.1140/epjc/s2003-01229-x. arXiv: hep-ex/0210031 [hep-ex].
- [9] The SLD Collaboration. "Measurement of the b quark fragmentation function in Z0 decays". In: *Phys. Rev.* D65 (2002). [Erratum: Phys. Rev. D66,079905 (2002)],
 p. 092006. DOI: 10.1103/PhysRevD.66.079905, 10.1103/PhysRevD.65.092006. arXiv: hep-ex/0202031 [hep-ex].
- [10] Thomas Speer et al. "Vertex Fitting with the Kalman Filter Formalism in the ORCA Reconstruction Program". In: (Feb. 2003). URL: https://cds.cern.ch/record/1364622.

- [11] Muriel Pivk and Francois R. Le Diberder. "SPlot: A Statistical tool to unfold data distributions". In: *Nucl. Instrum. Meth. A* 555 (2005), pp. 356–369. DOI: 10.1016/j.nima.2005.08.106. arXiv: physics/0402083.
- [12] Louis Lyons, Duncan Gibaut, and Peter Clifford. "How to Combine Correlated Estimates of a Single Physical Quantity". In: Nucl. Instrum. Meth. A 270 (1988), p. 110. DOI: 10.1016/0168-9002(88)90018-6.